POLICY BRIEF

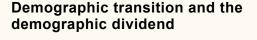


Philippine Center for Population and Development, Inc.

POPULATION MANAGEMENT SHOULD BE MAINSTREAMED IN THE PHILIPPINE DEVELOPMENT AGENDA

2010 No.1

BY DENNIS S. MAPA ARSENIO M. BALISACAN JOSE ROWELL T. CORPUZ



The rapid population growth in the Philippines over the last several decades has hindered the country's economic development. From 2000 to 2009, the Philippines had one of the highest population growth rates in the Southeast Asian region at 2.04 percent (as of 2007) and the second largest population of more than 92 million in 2009, next only to Indonesia. It comes as no surprise that in 2006, 32.9 percent of our population, or an equivalent 28 million Filipinos were living below the poverty line (NSCB, 2006).

The core idea which links population and economic growth is demographic transition, described as "a change from a situation of high fertility and high mortality to one of low fertility and low mortality." A country that enters into a demographic transition experiences sizable changes in the age distribution of the population and this affects economic growth.

The Philippines failed to achieve a demographic transition similar to what its Southeast and East Asian neighbors had in the past three decades. All of the mortality rates of these countries (including the Philippines) broadly declined at similar rates. In the Philippines, however, fertility rates dipped slowly; so while population growth rates substantially dropped to below 2 percent a year in other countries (such as Thailand, Indonesia, and Vietnam), the Philippines' high population growth rate of more than 2 percent per year barely changed.

Studies show that demographic transition accounts for a significant portion (about onethird) of the economic growth experienced by East Asia's economic "tigers" during the period 1965 to 1995 (Bloom and Williamson, 1997). The effect of the demographic transition on income growth is known as the **first demographic** dividend. In the course of the demographic transition, countries experience an increasing share of the working age population relative to the total population and this creates favorable effects on the per capita income. In addition to the first dividend, there is another positive effect on economic growth and is referred to as the second demographic dividend. This dividend results when individuals accumulate savings in their working years to serve as buffer during their retirement years. While accumulation of capital can be used to deal with the lowering of income in the older ages, this capital also influences economic growth. As Mason (2007) points out, it is when society increases its savings rate that more rapid economic growth resultscreating the second demographic dividend. Mason estimated that the first and second demographic dividends account for 37.7 percent of the yearly average per capita growth rate of Japan from 1950 to 1980.

The Goldilocks period and high economic growth

As countries move from large families (high fertility rate) and poverty into small families (low fertility), high economic growth and ageing, they pass through what is called a Goldilocks period: a generation or two in which fertility rate is neither too high nor too low (The Economist, October 2009). The fertility rate consistent with stable population is about 2.1 (also known as the replacement rate of fertility). The fall to replacement fertility is a unique and precious opportunity for higher economic growth. The figures in Table 1 show the Total Fertility Rates (TFRs) for selected countries in East Asia for the period 1960 to 2006. The table shows that poor and rich countries are racing though the demographic transition and achieving the replacement fertility rate of 2.1: Singapore in the mid-1970s, South Korea in the mid-1980s, Thailand in 1990, Vietnam and Myanmar in 2006.



It is interesting to note that only three (3) countries in the table have TFRs of more than 3.0 in 2006: the Philippines (3.30), Lao PDR (3.29) and Cambodia (3.27). Moreover, Lao PDR and Cambodia have reduced their TFR much faster than the Philippines, having TFRs of about 6 during the 1990s compared to the Philippines' TFR of 4.31. It would be disheartening to see that years down the road, Lao PDR and Cambodia would be enjoying the dividend associated with the demographic transition and transform their economies to the level that will improve the lives of millions of their citizens, while the Philippines continues to languish in the high population growth-high poverty incidence trap.

Table 1. Total Fertility Rates (TFRs) for selected EastAsian Countries: 1960-2006										
Country	YEAR									
	1960	1970	1980	1990	2000	2006				
South Korea	5.67	4.53	2.83	1.59	1.47	1.13				
ASEAN 5										
Singapore	5.45	3.09	1.74	1.87	1.44	1.26				
Thailand	6.40	5.33	3.21	2.11	1.86	1.85				
Indonesia	5.52	5.35	4.36	3.10	2.42	2.23				
Malaysia	6.81	5.47	4.21	3.68	2.96	2.65				
Philippines	6.96	6.20	5.17	4.31	3.62	3.30				
Rest of SE Asia										
Vietnam	6.05	5.89	4.97	3.62	1.90	2.08				
Myanmar	6.06	5.98	4.54	3.38	2.41	2.10				
Brunei	6.83	5.62	4.04	3.20	2.58	2.34				
Cambodia	6.29	5.81	5.84	5.73	3.96	3.27				
Lao PDR	6.42	6.42	6.41	6.08	4.03	3.29				

The TFR is the average number of children a woman would bear during her lifetime given current age-specific fertility rates.

The results of the study by Mapa and Balisacan (2004), using cross-country data from 80 countries over the period 1975 to 2000, showed that the difference in the population structure of Thailand and the Philippines accounts for about 0.768 percentage point of forgone average annual growth (missed first dividend) for the Philippines from 1975 to 2000. This forgone growth accumulates to about 22 percent of the average income per person in the year 2000. It is even more impressive when translated into monetary values. It meant that rather than a per capita GDP of US\$993 for the year 2000, Filipinos would have gotten US\$1,210 instead. Moreover, the number of the poor would have been reduced by about 3.6 million. With that many out of poverty, fewer Filipinos would have been counted among the poor by the year 2000.

Speeding up the demographic transition

The effects of rapid population growth (or high fertility level) on economic growth and poverty have been carefully studied, documented and quantified by researchers and the results point to the same conclusion: that rapid population growth in poor and developing countries hinders economic development, which pushes the next generation into the poverty trap. The Philippines appears to be the only country in all of Asia, and perhaps one of the few in the world, where the population issue remains controversial to this day.

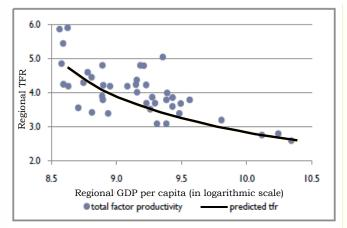
The main policy issue that should be addressed immediately is how to harvest the demographic dividend quickly. Advocates of speeding the demographic transition place emphasis on the need for public effort to accelerate voluntary reduction in fertility rates as soon as possible. Sachs (2008) pointed out that "demographic transitions, where they have occurred, have typically been accelerated and even triggered, by proactive government policies." Thus, there is a need to influence public policies that play an important role in assisting, particularly the poor households, in achieving a voluntary reduction in fertility rates. This will relieve the direct pressures of population growth, particularly unwanted fertility estimated to contribute about 16 percent of the future population growth, through direct population policies.

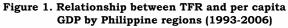
The current strategy of reducing the total fertility rate by relying on Natural Family Planning (NFP) methods clearly will not bring us to the **Goldilocks period** at a faster pace. Even Health Secretary Esperanza Cabral realized this when she acknowledged that "even as population growth is coming down, it is not coming down at the rate necessary to improve the socioeconomic status of the country." (Interview, Philippine Daily Inquirer, 28 February 2010)

TFR under two scenarios: A simulation

The slow pace by which the total fertility rate has been reduced, (from 6.96 in 1960 to 3.30 in 2006) a measly 1.6 percent per year - can be attributed to a lack of concrete and proactive government policies on population management aimed at accelerating the demographic transition. Given the same set of policies (e.g., gearing towards the use of the natural family planning methods), what will the TFR be in, say, two or three decades from now? Put differently, under the status quo (business as usual), when do we achieve the **Goldilocks period** that is conducive to higher economic growth?

An essential variable that reduces fertility rate is income. Studies have shown that as the income of the household increases, the fertility rate tends to decrease. Figure I shows the relationship between regional per capita income (in natural logarithm) and the regional total fertility rates from 1993 to 2006. The TFR regional data were generated from the National Demographic and Health Survey (NDHS) while the regional per capita income came from the Regional Gross Domestic Product (RGDP) report of the National Statistical Coordination Board (NSCB). The figure shows that as the incomes of the regions increase, the TFRs decrease. It should be noted that no region has reached a TFR of 2.1.

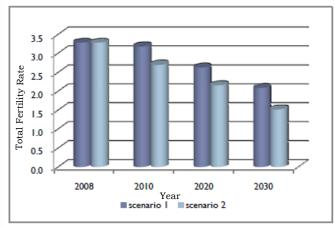




Using the relationship between per capita income and TFR, Mapa, Lucagbo and Ignacio (2010) built an econometric model to determine the effect of income on TFR, controlling for other factors such as education of the household head and labor force participation of women, among others. The study shows that increasing per capita income by one percent reduces TFR by 0.025 per year. Using the results of the study, simulation analysis was made to plot the path of the country's TFR under two scenarios.

Scenario I is the business as usual scenario where TFR is reduced mainly as a result of increasing income. This scenario assumes that the country's GDP is growing at an average of 4 percent per year (and thus per capita GDP is growing at 2 percent per year, net of the population growth of about 2 percent per year).

Figure 2. TFR under two scenarios



Scenario 2 assumes the same average income growth of 4 percent plus government intervention to relieve the population pressure from unwanted fertility, estimated to account for 16 percent of the future population growth. To be more realistic, scenario 2 further assumes that only 90 percent of the households with unwanted fertility will be covered by the government program.

The current and future TFRs under these two scenarios are presented in Figure 2. Using the 2008 TFR of 3.3 as base value, in the business as usual scenario I, the **Goldilocks period** will be reached by 2030, or twenty years from now. In the second scenario where government intervention targets only households with unwanted fertility, the **Goldilocks period** will be achieved 10 years earlier or in about 2020.

Table 2. TFR of the second and bottom quintile undertwo scenarios										
	2008	2010	2020	2030	2040					
Second quintile										
Scenario 1	4.20	4.09	3.55	3.01	2.47					
Scenario 2	4.20	3.16	2.62	2.07	1.53					
Bottom quintile										
Scenario 1	5.20	5.10	4.55	4.01	3.47					
Scenario 2	5.20	3.93	3.39	2.85	2.31					

The same simulation exercise was made for the poorest 40 percent of the households, where the TFRs are high. In 2008 for example, while the overall TFR of the country was 3.30, the TFR of the poorest 20 percent (or the bottom quintile) was 5.20 and the second quintile, 4.20. The values in Table 2 show that, under the status quo, the households in the bottom quintile will not experience the Goldilocks period in this generation. The TFR of the poorest 20 percent of

the households 30 years from now (or in 2040) will be at 3.47. This estimated TFR in 2040 will still be higher than the recorded TFR of Thailand in 1980 at 3.21.

Under scenario 2 where government intervenes through proactive population management policies, the TFR of the poorest 20 percent will be at a manageable level of 2.31 by the year 2040.

For households in the second quintile, the TFR will still be at 2.47 in year 2040 under the status quo, while the Goldilocks period will be achieved earlier in year 2030 when the TFR for this group is projected to be at 2.07.

Mainstreaming population management in the development agenda

Addressing the poverty problem is the single most important policy challenge facing the country today and one cannot ignore the growing empirical evidence linking population growth on the one hand, and poverty on the other. Development policies aimed at addressing the alarming poverty incidence in the country must include measures that will manage the country's bourgeoning population and bring down the fertility rate to a level that is conducive to higher economic growth. Policy makers must address the country's rapid population growth head-on through proactive government policies, such as the Reproductive Health (RH) bill. The failure to pass the RH bill in the 14th Congress is very unfortunate for the damage that a rapid population growth will bring to this generation and the next are irreversible. We simply cannot afford to have millions of Filipinos go through the vicious cycle of high fertility and poverty: a high fertility rate prolongs poverty in households and poor households contribute to high fertility rates.

Government must intervene to break this cycle by formulating policies that will increase the capacity of women to participate in the labor market, invest in health to decrease child and maternal mortality and enhance education, particularly of women. These are the policies that have been found successful in reducing fertility rates in households. At the same time, government must also directly intervene by, for example, providing contraceptive services to poor households that cannot afford these contraceptive services; for without such government support, the fertility rates in these households will remain high and unmanageable, condemning them to poverty. We cannot afford to ignore the population issue because population gravely affects our country's growth and development. We are paying a high price for our rapid population growth.

References

- Bloom, D.E. and Williamson, J.G. (1997). "Demographic Transitions and Economic Miracles in Emerging Asia." Working Paper 6268, National Bureau of Economic Research, November 1997.
- Mapa, D.S., Lucagbo, M.D.C. and Ignacio, C.S. (2010). Is Income Growth Enough to Reduce Fertility Rate in the Philippines? Empirical Evidence from Regional Panel Data. A paper presented at the Philippine Population Association (PPA) Annual Scientific Conference on February 4 to 5, 2010 at the Heritage Hotel, Pasay City.
- Mapa, D. S. and A. Balisacan (2004). "Quantifying the Impact of Population on Economic Growth and Poverty: The Philippines in an East Asian Context." In: Population and Development in the Philippines: The Ties That Bind (Ed Sevilla, L.A.). AIM Policy Center, Makati City.
- Mason, Andrew (2007). "Demographic Dividends: The Past, the Present and the Future." In Mason, A. and Yamaguchi, Mitoshi (eds.). Population Change, Labor Markets and Sustainable Growth: Towards a New Economic Paradigm. ELSEVIER.
- Philippine Daily Inquirer (2010). Interview with Health Secretary Esperanza Cabral by Jerry E. Esplanada, February 28, 2010 issue.
- Sachs, J. D. (2008). Common Wealth: Economics for a Crowded Planet. Penguin Books.
- The Economist (2009). "Falling fertility: How the population problem is solving itself." October 31 to November 06, 2009 issue.

This policy brief is a product of the study *Can Population Management be Mainstreamed in the Philippine Development Agenda*? by the Asia Pacific Policy Center in collaboration with the Philippine Center for Population and Development.

Dennis S. Mapa is an Associate Professor and Director for Research at the School of Statistics and Affiliate Associate Professor at the School of Economics, University of the Philippines, Diliman, Quezon City and Research Fellow, Asia-Pacific Policy Center. Email address: cdsmapa@yahoo.com.

Arsenio M. Balisacan is a Professor of Economics at the School University of the Philippines, Diliman, Quezon City and President of the Asia-Pacific Policy Center. Email address: ambalisacan@gmail.com.

Jose Rowell T. Corpuz is a Research Associate at the Asia-Pacific Policy Center and a Ph.D. Candidate at the School of Economics, University of the Philippines, Diliman, Quezon City.